

TECHNICAL DATASHEET

PRODUCT NAME

Human OCT-4/C primer Pairs

Official full name: POU class 5 homeobox 1

Official symbol: POU5F1

Other names: OCT-3, OCT-4, MGC22487

Primary source: HGNC: 9221

 Cat. No: pp-1015-050
 Size: 50 μl
 Concentration: 10 μM
 Lot #: 001

 Cat. No: pp-1015-500
 Size: 500 μl
 Concentration: 10 μM
 Lot #: 001

10 sets of our primer pairs: $50 \mu l$ (see our list)

500 μl

Description: The primer pair cat#: pp-1015 (-050, -500) is specific to a DNA region located about 1600 bp upstream the human OCT-4 gene as shown below (**Figure 1**) [1]. These primers can be used to amplify DNA isolated by chromatin immunoprecipitation (ChIP). Primers are optimized to be used in quantitative polymerase chain reaction (qPCR) (**Figures 2, 3 and 4**). See overview below.

Expected PCR product size: 162 base pairs (bp).

Specificity: Human: positive

Other species: not tested

Format: In solution in MiliQ water at the concentration of 10 μM (each oligonucleotide primer is at the final

concentration of 5 μ M).

Storage: For long storage, store at -20°C. Avoid multiple freeze-thaw cycles.

Precautions: This product is for research use only. Not for use in diagnostic or therapeutic procedures.

References: [1] Dahl J. A. and Collas P. (2007) Stem Cells 25 (4):1037-46.

[2] Buitrago W. and Roop Dr. (2007) J. Invest. Dermatol. 127 (2): 260-2.

Availability date: July 16, 2007

Last data sheet update: August 03, 2007

Lot #: 001/ day of the synthesis: May 25, 2007/ day of QC: June 11, 2007/ aliquoting day: July 23, 2007

TECHNICAL DATASHEET

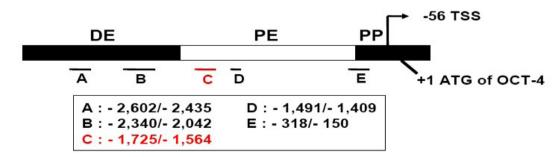


Figure 1

Regions amplified in the proximal promoter (PP), proximal enhancer (PE) and distal enhancer (DE) upstream the OCT-4 gene using five Diagenode primer pairs are shown. The primer pairs are: primers for human OCT4/A (-2,602/-2,435) (cat#: pp-1013-050, -500), primers for OCT4/B (-2,340/-2,042) (cat#: pp-1014-050, -500), primers for OCT4/C (-1,725/-1,564) (cat#: pp-1015-050, -500), primers for OCT4/D (-1,491/-1,409) (cat#: pp-1016-050, -500) and primers for OCT4/E (-318/-150) (cat#: pp-1017-050, -500). Regions amplified by polymerase chain reaction (PCR) are indicated by bars and nucleotide numbers relative to the ATG translation initiation site are given in the table. Position of the transcriptional start site (TSS) is indicated.

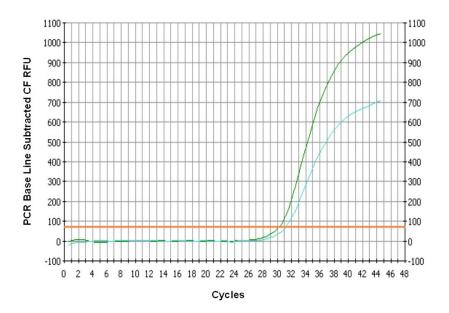


Figure 2.

DNA from undifferentiated human teratocarcinoma NCCIT cells was analyzed in duplicate by real-time PCR starting from 5 μ l of DNA template (0.01 μ g/ml) using the Diagenode primers to amplify a region located about 1600 bp upstream the human OCT-4 gene (cat#: pp-1015-050, -500). One μ l of provided primer pairs is used by PCR of 25 μ l final volume. A Real-Time PCR Detection System and iQ SYBR Green have been used. qPCR conditions used are as follows: 95°C for 3 minutes, 40 cycles of: [95°C for 30 seconds, 60°C for 30 seconds] and 1 cycle of 72°C for 30 seconds. Duplicates are shown in blue and green. Threshold position is in orange.

TECHNICAL DATASHEET

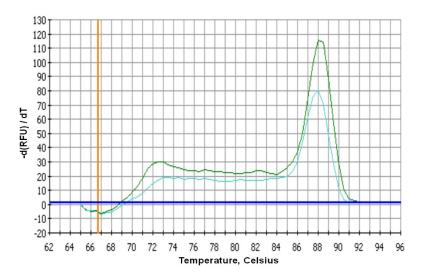


Figure 3

Melting curves obtained with primers cat#: pp-1015 (-050, -500) used in the above qPCR. Conditions were 60 cycles of 65°C for 1 minute and increment of 0.5°C per cycle. Duplicates are shown in blue and green.

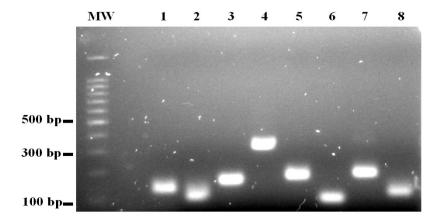


Figure 4.

qPCR products were analysed by electrophoresis (1.5% agarose gel) stained with SYBR Safe and illuminated with UV light. The left lane shows molecular weight markers (MW) that decrease in size by 100 bp. Different qPCR products using different primer pairs which are available at Diagenode were tested: 1: primers for human LMNA gene promoter (cat#: pp-1011-050, -500), 2: primers for human NANOG gene promoter (cat#: pp-1012-050, -500), 3: primers for human OCT4/A (-2,602/-2,435) (cat#: pp-1013-050, -500), 4: primers for OCT4/B (-2,340/-2,042) (cat#: pp-1014-050, -500), 5: primers for OCT4/C (-1,725/-1,564) (cat#: pp-1015-050, -500), 6: primers for OCT4/D (-1,491/-1,409) (cat#: pp-1016-050, -500), 7: primers for OCT4/E (-318/-150) (cat#: pp-1017-050, -500), 8: primers for human PAX 6 gene promoter (cat#: pp-1018-050, -500). For more details about other primer pairs, see data sheet.

Overview: OCT-4 is a POU domain transcription factor encoded by the Pou5f1 gene that is expressed in embryonic stem (ES) cells and germ cells. Its expression is required to sustain cell self-renewal and pluripotency [2].